



Projects Assisted by PROCORE

Gorgon Australia

Hebron Newfoundland

Neftegas Arkutun-Dagi Sakhalin Islands, Russia

Wheatstone Australia

Neftegas Odoptu Sakhalin Islands, Russia

Yanbu Refinery Saudi Arabia

Jack St. Malo Gulf Region

Big Foot Gulf Region

Macedon Australia

Mad Dog Gulf Region

Lucius Gulf Region





Piping Specialties - Kitting

Job Traveler

Job: 266834-9-1

Asm: 0

Part: 275C343KITQ



Description: RT - PLAN 23 PIPE KIT

OPERATIONS:					Setup
Seq No. Oper.		Description	Oper. Qty	Res.	Est. Hours
8	ETCH	Electro Etching	4.00	1.00	0.05



- log into all related jobs to be etched simultaneously
- NO MATERIAL is to be etched until it has been processed through OPERATION #3 Inspection
- generate labels to perform etching and log time against Operation SET UP Activity
- log into PRODUCTION ACTIVITY for the actual etching of material

Scheduli Dtl. Seq.	ng Resources Res. Grp.	Resource	
10	WRHSGEN	58	





Piping Specialties - Kitting



AML

CMTR

Country of Origin

RT

PT

3.2

CRN

Traceable

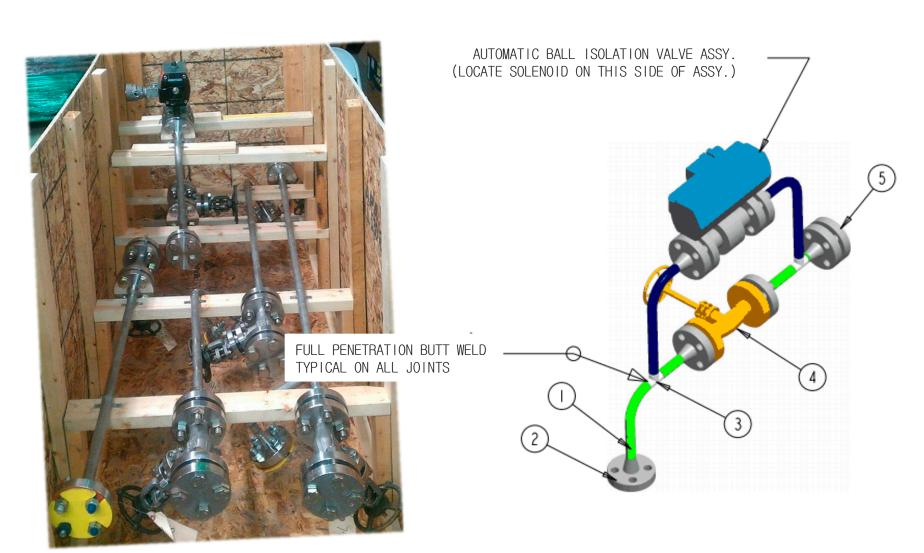
Documentation

Serialized

Exotic Alloy

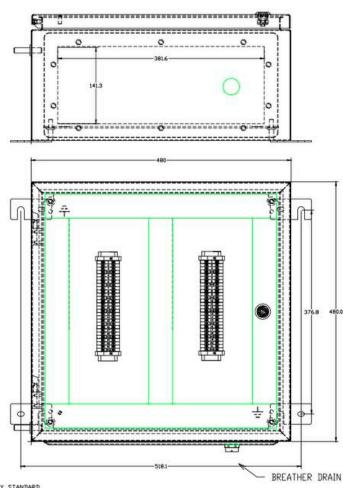


Subassembly & Actuation





Electrical & Instrumentation, Kit & Subassembly



INDUSTRY STANDARD
ATEX DIRECTIVE 94/9/EC
ATEX
Sina 09ATEX3324U
Ex e IIC Gb
Ex tb IIIC Db IP66

IECE× IECE× SIRBO9.0099U E× e IIC Gb E× tb IIIC Db IP66



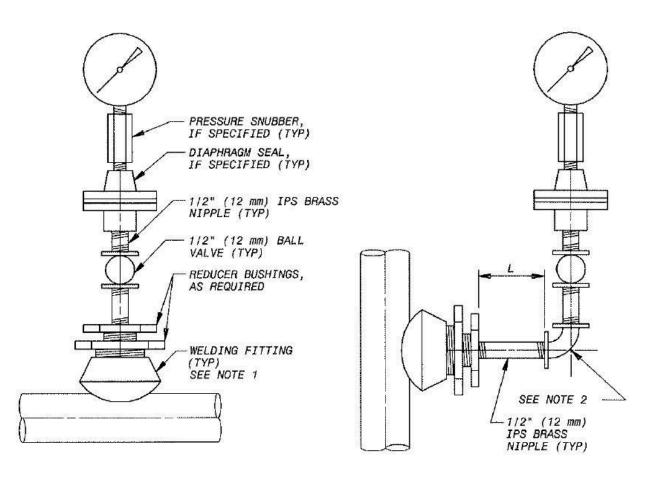
Electrical & Instrumentation, Kit & Subassembly







Electrical & Instrumentation, Kit & Subassembly




HORIZONTAL RUN

VERTICAL RUN



Custom Manufactured & Machines Components



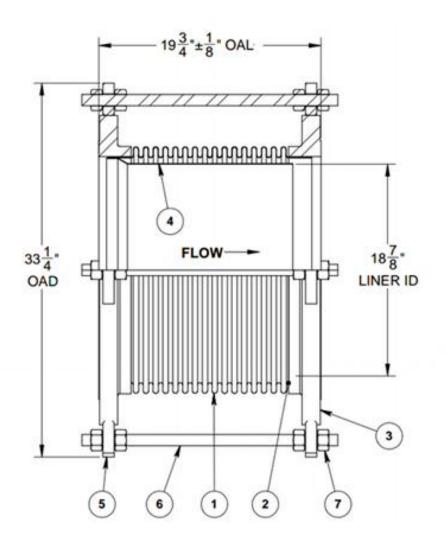



Engineered Expansion Joints & Metal Hose





Engineered Expansion Joints & Metal Hose







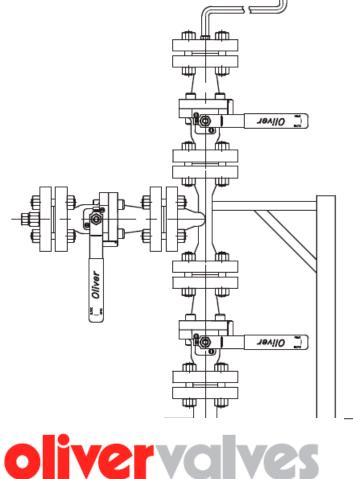
Custom Engineered Valve Solutions

Reduced vibrational stresses.



CONVENTIONAL





DOUBLE BLOCK AND BLEED FLANGE TO SCREW

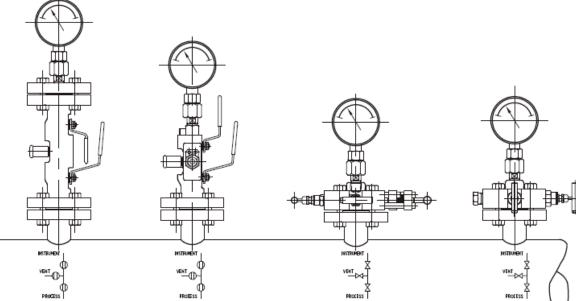
DOUBLE

BLOCK AND

BLEED FLANGE

TO FLANGE

DOUBLE BLOCK AND BLEED SLIMLINE MONO FLANGE DOUBLE BLOCK AND BLEED MONO FLANGE





Custom Engineered Valve Solutions





Rapid Response for Field Services

The capacity to do more



Punch List ~ 4/03/13, Norm ~ Complete for next Wed. install. Mounting Brackets For Valves – reduce the sharp edges by grinding the Drain valves - add a "cut" nipple, ported to the ground. Drain valves — add a "cut" nipple, ported to the ground. Relief valve — Orient the relief valve 45" (towards electric valve) and include drain tube, elbow to ground. Kamloks – Change to Stainless Control panel – clips on one unit need to be fastened properly (loose Need to check wiring and successfully run batch operation. The electrically actuated value is not tied in property. eed to check wiring and successfully run batch operation. The electrically actuated valve is not tied in properly at this bolts – Between the electrically actuated valve and the piping need to be the analysis to one Bolts – Between the electrically actuated valve and the piping need to be connection on each skids (4 holts each). This applies to one Connection on each skids (4 bolts each). Cleaning – Do a once over on rough edges, teeth marks from wrenches on piping. Leak at Valve – Check leak at TEE and valve on one unit. NOTE: Must be offsite by COB Fridayij



www.peerlessprocore.com